

SSC1N4448D3

Fast Switching Diode

Features

- ♦ Fast Switching Speed
- ♦ Ultra-Small Surface Mount Package
- ♦ Low Reverse Leakage Current
- ♦ Ideal for Battery Powered Portable Applications
- ♦ RoHS Compliant/Green EMC
- ♦ Moisture Sensitivity: Level 3 per J-STD-020

PIN configuration

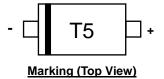


SOD-523



Applications

- ♦ High speed switching for detection
- ♦ Battery Powered Portable
- ♦ Mobile phones, laptops and other electronic devices



Absolute maximum rating (T_A=25℃ unless otherwise noted)

Parameter	Symbol	Value	Unit
Non-Repetitive Peak Reverse Voltage	V_{RM}	100	V
Repetitive Peak Reverse Voltage	V_{RRM}	100	
Working Peak Reverse Voltage	V _{RWM}	100	V
Reverse Voltage (DC)	VR	75	
RMS Reverse Voltage	V _{RMS}	53	V
Forward Continuous Current	I _{FM}	500	mA
Average Rectified Forward Current	lo	250	mA
Non-Repetitive Peak Forward Surge Current@ t=8.3ms	I _{FSM}	2.5	А
Power Dissipation	P _D	150	mW
Thermal Resistance from Junction to Ambient	R _{θJA}	833	°C/W
Operating Temperature	TJ	-55 ~ +150	°C
Storage Temperature	T _{STG}	-55 ~ +150	°C

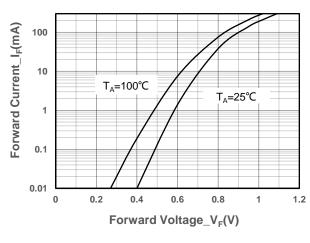


SSC1N4448D3

• Electrical Characteristics (T_A=25℃ unless otherwise noted)

Parameter	Symbol	Conditions	Min.	Тур.	Max.	Unit
Payaraa Valtaga	V_{R1}	$I_R = 5\mu A$	75			V
Reverse Voltage	V _{R2}	I _R = 100μA	100			V
		I _F = 5mA			0.7	
Forward Voltage	VF	I _F = 100mA			1.0	V
		I _F = 50mA			1.2	
Reverse Current	I_	V _R = 20V			25	nA
Reverse Current	I _R	V _R = 75V			1	μA
Total Capacitance	Ст	$V_R = 0$, $f = 1MHz$			3	pF
Dayoraa Dagayary Tima	4	$I_F = I_R = 10 \text{mA},$			4	20
Reverse Recovery Time	t _{rr}	$I_{rr} = 0.1 \text{ x } I_{R}, R_{L} = 100\Omega$			4	ns

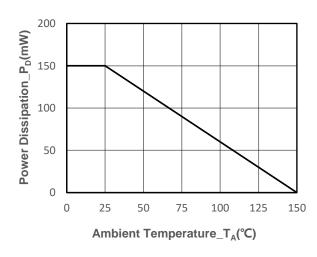
• Typical Performance Characteristics (T_A=25℃ unless otherwise noted)

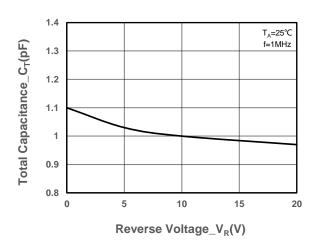


10000 T_A=100°C T_A=100°C T_A=25°C T_A=25°

Forward Voltage vs. Forward Current

Reverse Voltage vs. Reverse Current





Power Derating vs. Ambient Temperature

Total Capacitance vs. Reverse Voltage

2 / 4



Package Information

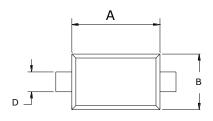
Ordering Information

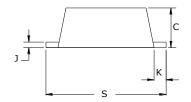
Device	Package	Marking	Qty per Reel	Reel Size
SSC1N4448D3	SOD-523	T5	3000	7 Inch

Mechanical Data

Case: SOD-523

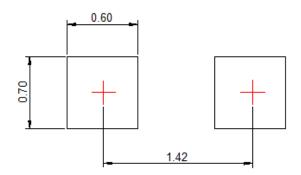
Case Material: Molded Plastic. UL Flammability





DIM	Millimeters		
DIN	Min	Max	
Α	1.10	1.30	
В	0.75	0.85	
С	0.51	0.70	
D	0.25	0.35	
J	0.08	0.15	
К	0.15	0.25	
s	1.50	1.70	

Recommended Pad outline (Unit: mm)





DISCLAIMER

SSCSEMI RESERVES THE RIGHT TO MAKE CHANGES WITHOUT FURTHER NOTICE TO ANY PRODUCTS HEREIN TO IMPROVE RELIABILITY, FUNCTION OR DESIGN. SSCSEMI DOES NOT ASSUME ANY LIABILITY ARISING OUT OF THE APPLICATION OR USE OF ANY PRODUCT OR CIRCUIT DESCRIBED HEREIN; NEITHER DOES IT CONVEY ANY LICIENCE UNDER ITS PATENT RIGHTS, NOR THE RIGHTS OF OTHERS.

THE GRAPHS PROVIDED IN THIS DOCUMENT ARE STATISTICAL SUMMARIES BASED ON A LIMITED NUMBER OF SAMPLES AND ARE PROVIDED FOR INFORMATIONAL PURPOSE ONLY. THE PERFORMANCE CHARACTERISTICS LISTED IN THEM ARE NOT TESTED OR GUARANTEED. IN SOME GRAPHS, THE DATA PRESENTED MAY BE OUTSIDE THE SPECIFIED OPERATING RANGE (E.G. OUTSIDE SPECIFIED POWER SUPPLY RANGE) AND THEREFORE OUTSIDE THE WARRANTED RANGE.

OUR PRODUCT SPECIFICATIONS ARE ONLY VALID IF OBTAINED THROUGH THE COMPANY'S OFFICIAL WEBSITE, CRM SYSTEM, OR OUR SALES PERSONNEL CHANNELS. IF CHANGES OR SPECIAL VERSIONS ARE INVOLVED, THEY MUST BE STAMPED WITH A QUALITY SEAL AND MARKED WITH A SPECIAL VERSION NUMBER TO BE VALID.